

No.1612B

LA6805M

Low-Voltage Power Amp for Speech Synthesis Output

Use

. The LA6805M is a speaker driver IC designed to operate from low voltage. It is especially suited for use in peripherals of musical instruments, electronic translators, speech synthesizing systems.

Features

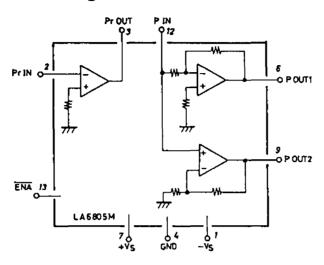
- . On-chip current-voltage converting OP amp (also used as filter amp)
- . Capable of delivering high output at low voltage because of low output saturation voltage
- . Low quiescent current: 1mA or less (typ.)
- . Since the ENA pin is provided, no power is dissipated at the unused mode.
- . Minimum number of external parts required.

. This man named of executar pares required.						
Absolute Maximum Ratings at Maximum Supply Voltage Allowable Power Dissipatio Operating Temperature Storage Temperature	v_{ccmax}	+V _S - (-V _S)	-10 to -40 to +	7 330 +75	unit V mW OC OC	
Operating Conditions at Ta=25°C unit						
Supply Voltage Range Recommended Load Resistanc	V _{CC} op	$ \mathbf{v}_{\mathbf{S}} \cong -\mathbf{v}_{\mathbf{S}} $	±1.2 to ±	3.3	V ohm	
Necommended Dodd Nesisbane	e R _L		32 00	04 (Jiiii	
Operating Characteristics at Ta=25°C,+VS=1.5V,-VS=-1.5V,RL=640hm						
	,	5	min	typ	max	unit
Supply Current 1	Icco			2	3.5	mA
Output Saturation Voltage	Vsat1	I _O =+35mA	$V_{S} = 0.5$		-	V
	Vsat2	$I_0 = -35 \text{mA}$	5	-V _S .	+0.5	V
Input Amp Bias Current	IB	U		J	0.5	μA
Output Offset Voltage	V _O offset		- 150		+150	mV
Output Amp Gain 1	VG1	Inverting	12	14	16	dB
Output Amp Gain 2	VG2	Noninverting	12	14	16	đΒ
Output Amp Gain Difference	V(G1-G2)					
Output Voltage	V ₀₍₁₋₂₎	$+V_{S}=1.5V, -V_{S}=-$		±0. 5		dВ
		THD=10%, f=1kHz	1.5	• -		V
Input Amp Open Loop Gain	VG3	f=1kHz		60		dB
Package Dimensions 3034A-M14IC (unit: mm) #						
	(un		<u> </u>			_1 _1 _
		ĺ		 _	7 17	iff
				l	→	
			Ф		l T	lll ĭ
		`	18 B B B B B 1	B B7	<u> </u>	~~ <u>~</u>
		ŀ	10.1 —	 →	-	0.15

0.1

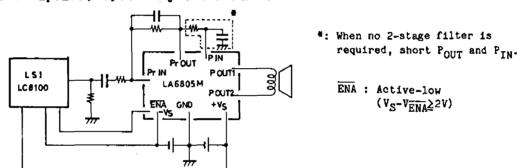
SANYO: MFP 14

Equivalent Circuit Block Diagram

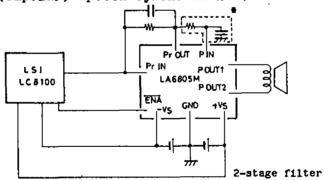


Sample Application Circuits

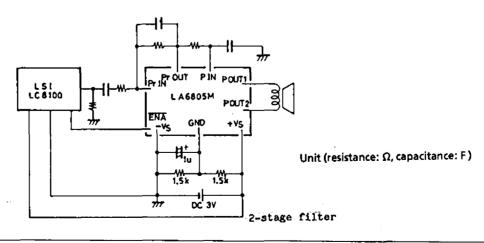
(1) Application where the LA6805M is used in conjunction with the voltage output type (unipolar) speech synthesis LSI.

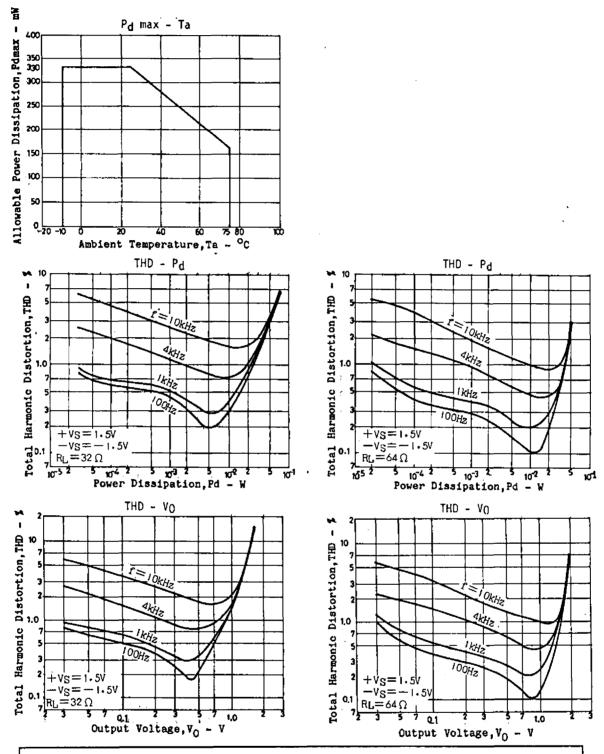


(2) Application where the LA6805M is used in conjunction with the current output type (bipolar) speech synthesis LSI.



(3) Application where the LA6805M is operated from a single supply





- No products described or contained herein are intended for use in surgical implants, life-support systems, aerospace equipment, nuclear power control systems, vehicles, disaster/crime-prevention equipment and the like, the failure of which may directly or indirectly cause injury, death or property loss.
- Anyone purchasing any products described or contained herein for an above-mentioned use shall:
 ① Accept full responsibility and indemnify and defend SANYO ELECTRIC CO., LTD., its affiliates, subsidiaries and distributors and all their officers and employees, jointly and severally, against any and all claims and litigation and all damages, cost and expenses associated with such use:
 - ② Not impose any responsibility for any fault or negligence which may be cited in any such claim or litigation on SANYO ELECTRIC CO., LTD., its affiliates, subsidiaries and distributors or any of their officers and employees jointly or severally.
- Information (including circuit diagrams and circuit parameters) herein is for example only; it is not guaranteed for volume production. SANYO believes information herein is accurate and reliable, but no guarantees are made or implied regarding its use or any infringements of intellectual property rights or other rights of third parties.