

SANYO Semiconductors

DATA SHEET

An ON Semiconductor Company

LA74309FA —

Monolithic Linear IC

Microphone Amplifier for Digital Still Camera

Overview

LA74309FA is a microphone amplifier for digital still cameras that have mono audio recording. The analog signal processing for the recording of the digital still camera or other equipment can be easily composed, because the MIC power supply and the ALC circuit are built-in. Moreover, the regulator is built-in, therefore external regulator IC is unnecessary.

Features

- Microphone (MIC) amplifier (+20dB)
- MIC power supply with built-in pull-up resistor
- Automatic level control (ALC) amplifier (output level=-1dBV≈2.5Vpp)
- 3rd order LPF (fc=11kHz)
- 3V regulator (At the time of V_{CC}=3.3V, internal supply voltage: V_{CC}A≈3.0V)
- Standby control (I_CC≤10µA)

Specifications

Absolute Maximum Ratings at Ta=25°C

Parameter	Symbol	Conditions	Ratings	Unit
Maximum power supply voltage	V _{CC} max		4.0	V
Allowable power dissipation	Pd max	Ta≤85°C	50	mW
Operating temperature	Topr		-20 to +85	°C
Storage temperature	Tstg		-55 to +150	°C

Caution 1) Absolute maximum ratings represent the value which cannot be exceeded for any length of time.

Caution 2) Even when the device is used within the range of absolute maximum ratings, as a result of continuous usage under high temperature, high current, high voltage, or drastic temperature change, the reliability of the IC may be degraded. Please contact us for the further details.

- Any and all SANYO Semiconductor Co.,Ltd. products described or contained herein are, with regard to "standard application", intended for the use as general electronics equipment. The products mentioned herein shall not be intended for use for any "special application" (medical equipment whose purpose is to sustain life, aerospace instrument, nuclear control device, burning appliances, transportation machine, traffic signal system, safety equipment etc.) that shall require extremely high level of reliability and can directly threaten human lives in case of failure or malfunction of the product or may cause harm to human bodies, nor shall they grant any guarantee thereof. If you should intend to use our products for new introduction or other application different from current conditions on the usage of automotive device, communication device, office equipment, industrial equipment etc., please consult with us about usage condition (temperature, operation time etc.) prior to the intended use. If there is no consultation or inquiry before the intended use, our customer shall be solely responsible for the use.
- Specifications of any and all SANYO Semiconductor Co.,Ltd. products described or contained herein stipulate the performance, characteristics, and functions of the described products in the independent state, and are not guarantees of the performance, characteristics, and functions of the described products as mounted in the customer's products or equipment. To verify symptoms and states that cannot be evaluated in an independent device, the customer should always evaluate and test devices mounted in the customer's products or equipment.

LA74309FA

Operating Conditions at Ta = 25°C

Parameter	Symbol	Conditions	Ratings	Unit	
Recommended power supply voltage	VCC		3.3	٧	
Operating voltage range of V _{CC}	V _{CC} op		3.1 to 3.6	V	

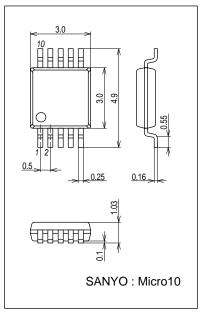
Electrical Characteristics at Ta=25°C, V_{CC} =3.3V, f=1kHz

	Symbol	0 111	Ratings				
Parameter S		Conditions		typ	max	Unit	
Circuit current							
V _{CC} no signal current dissipation	Icc	V _{CC} =3.3V, Active mode (Pin3=3V)	3.9	5.3	6.7	mA	
V _{CC} standby current dissipation	ICCS	V _{CC} =3.3V, Standby mode (Pin3=0V)			10	μА	
REC output system							
Standard REC output level	VOR	V _{IN} =-49dBV at ALC IN pin (=Standard level)	-10	-9	-8	dBV	
Standard REC output distortion	HDR	ALC IN, V _{IN} =-49dBV, THD from to 5th harmonic		0.1	0.2	%	
ALC characteristics	ALM	ALC IN, V _{IN} =-17dBV (=Standard level +32dB)	-3	-1		dBV	
ALC THD	ALMD	ALC IN, V _{IN} =-17dBV (=Standard level +32dB), THD from to 5th harmonic		0.25	1	%	
ALC IN maximum input level	VINRMX	REC output THD≤3%			-10	dBV	
REC output noise level	VNOR	No signal at MIC IN pin, with JIS-A Filter		-53	-47	dBV	
REC output frequency characteristics 1	FEQR1	ALC IN, V _{IN} =-17dBV, The output level ratio at f=11kHz/1kHz	-5	-3	-1	dB	
REC output frequency characteristics 2	FEQR2	ALC IN, V _{IN} =-17dBV, The output level ratio at f=22kHz/1kHz		-18	-12	dB	
REC output frequency characteristics 3	FEQR3	ALC IN, V _{IN} =-17dBV, The output level ratio at f=100kHz/1kHz		-55	-45	dB	
MIC output system							
MIC voltage gain	VGMIC	V _{IN} =-39dBV at MIC IN pin	19	20	21	dB	
MIC output THD	HDMIC	MIC IN, V _{IN} =-39dBV, THD from to 5th harmonic		0.03	0.1	%	
MIC IN maximum input level	VINMMX	MIC output THD=3%			-30	dBV	
MIC V _{CC} output DC voltage	VMIC	With 6.2kΩ load	1.5	1.7	1.9	V	

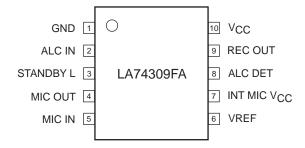
Package Dimensions

unit : mm (typ)

3428



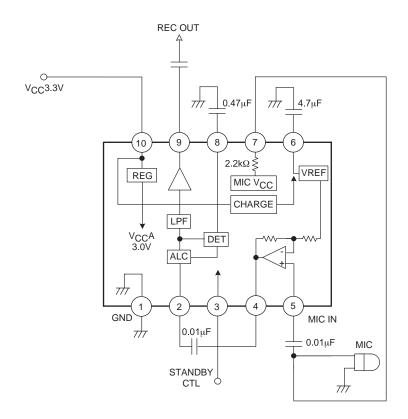
Pin assinment



Pin Description

Pin No.	Pin Description		
1	GND		
2	ALC input		
3	STANDBY CTL		
4	MIC output		
5	MIC input		
6	Ripple removal for VREF		
7	Internal MIC power supply		
8	ALC DET		
9	REC output		
10	VCC		

Equivalent Circuit Block Diagram & Application Circuit



LA74309FA

Pin Functions

PIN No.	Pin Name	DC voltage	AC voltage	Functions	Equivalent Circuit
1	GND	0V		Ground	
2	ALC IN		Output level=-49dBV (At MIC IN=-69dBV) Maximum input level =-10dBV		V _{CC} A (=3.0V) 500Ω 500Ω VREFL
3	STANDBY L			Standby control pin Over 2V: Standby OFF	3 45kΩ 40kΩ 40kΩ
4	MIC OUT	1.60V	Output level=-49dBV (At MIC IN=-69dBV)	MIC output pin	V _{CC} A (=3.0V) 500Ω 9.7kΩ 1kΩ VREFL
5	MIC IN		Standard input level =-69dBV Maximum input level =-30dBV	MIC input pin	V _{CC} A (=3.0V) 500Ω 770kΩ VREFL
6	VREF	2.30V		MIC V _{CC} and ripple rejection pin for VREFL	V _{CC} A (=3.0V) 500Ω 500Ω 500Ω 500Ω 500Ω
7	INT MIC VCC	2.30V		MIC power supply pin	V _{CC} A (=3.0V) 2.2kΩ 2.3kΩ 7 7 7 7 7 7 7 7 7 7 7 7 7

Continued on next page.

Continued from preceding page.

PIN No.	Pin Name	DC voltage	AC voltage	Functions	Equivalent Circuit
8	ALC DET			ALC detector pin	V _{CC} A (=3.0V)
9	REC OUT	1.60V	Output level=-9dBV (At MIC IN=-69dBV)	REC output pin	V _{CC} (=3.3V) 500Ω 11kΩ 9 11kΩ 7/7 VREFL
10	V _{CC}	3.3V		Power supply pin	

- SANYO Semiconductor Co.,Ltd. assumes no responsibility for equipment failures that result from using products at values that exceed, even momentarily, rated values (such as maximum ratings, operating condition ranges, or other parameters) listed in products specifications of any and all SANYO Semiconductor Co.,Ltd. products described or contained herein.
- SANYO Semiconductor Co.,Ltd. strives to supply high-quality high-reliability products, however, any and all semiconductor products fail or malfunction with some probability. It is possible that these probabilistic failures or malfunction could give rise to accidents or events that could endanger human lives, trouble that could give rise to smoke or fire, or accidents that could cause damage to other property. When designing equipment, adopt safety measures so that these kinds of accidents or events cannot occur. Such measures include but are not limited to protective circuits and error prevention circuits for safe design, redundant design, and structural design.
- In the event that any or all SANYO Semiconductor Co.,Ltd. products described or contained herein are controlled under any of applicable local export control laws and regulations, such products may require the export license from the authorities concerned in accordance with the above law.
- No part of this publication may be reproduced or transmitted in any form or by any means, electronic or mechanical, including photocopying and recording, or any information storage or retrieval system, or otherwise, without the prior written consent of SANYO Semiconductor Co.,Ltd.
- Any and all information described or contained herein are subject to change without notice due to product/technology improvement, etc. When designing equipment, refer to the "Delivery Specification" for the SANYO Semiconductor Co.,Ltd. product that you intend to use.
- Upon using the technical information or products described herein, neither warranty nor license shall be granted with regard to intellectual property rights or any other rights of SANYO Semiconductor Co.,Ltd. or any third party. SANYO Semiconductor Co.,Ltd. shall not be liable for any claim or suits with regard to a third party's intellectual property rights which has resulted from the use of the technical information and products mentioned

This catalog provides information as of April, 2012. Specifications and information herein are subject to change without notice.